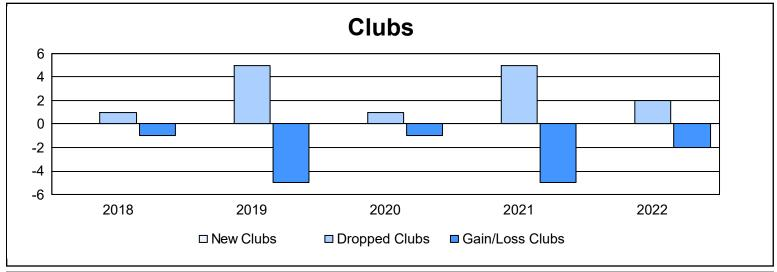
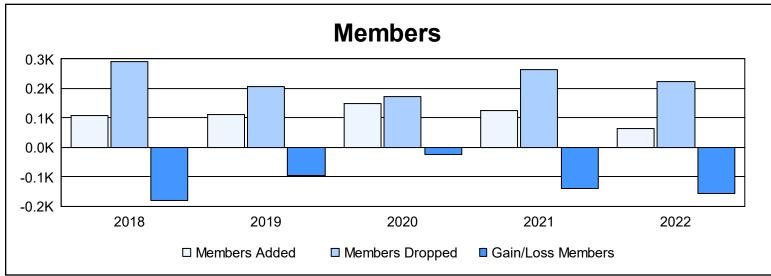
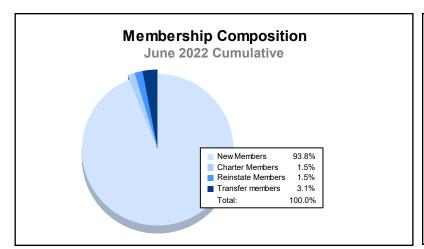
District 107 C

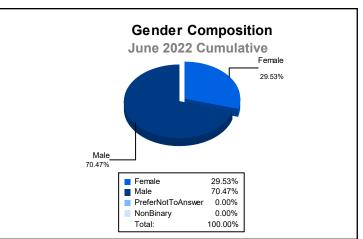
As of June 2022 Cumulative

Year	New Clubs	Dropped Clubs	Gain/ Loss Clubs	New Members	Charter Members	Reinstate Members	Transfer Members	Total Member Added	Total Members Dropped	Gain/ Loss Members
2017-2018	0	1	-1	101	2	1	5	109	290	-181
2018-2019	0	5	-5	98	2	2	9	111	206	-95
2019-2020	0	1	-1	113	2	1	32	148	172	-24
2020-2021	0	5	-5	55	13	1	56	125	263	-138
2021-2022	0	2	-2	61	1	1	2	65	222	-157
Average	0	3	-3	86	4	1	21	112	231	-119









MBR0065 Page 2 of 2 6/8/2023 7:56:29AM